
FABA® THE BELLOWS SEALED VALVE

EXTRA-TIGHT SHUT-OFF DUE TO "CUT-OFF EFFECT" - (LINE CONTACT SEALING)





BELLOWS SEALED VALVE 6A2

FABA® PLUS

FABA® SUPRA PN 63 – 160





The compact alternative ...

- Compact design for optimal handling.
- Extra-tight shut-off due to the bellows seal.
- Tight inner seal due to spherical plug.


Design: DIN EN

Materials: forged steel, stainless steel

Nominal diameter: DN 15 – 25, NPS 1/2" – 1"

Nominal pressure: PN 40

Connection types: Flanges, screwed sockets, socket weld ends, butt weld ends



Reliable sealing ...

- ... due to "cut effect" (line contact sealing of the conical plug on the seat ring).
- ... due to metal plug / seat design (hardness gradient: hardened stainless steel plug, harder than the seat ring).
- ... due to increased seat pressure (longer service life).

• ... due to the fine-threaded stem (increased seat pressure).

- Tested tightness: Final test with air for all valves (leakage rate "A" according to DIN EN 12266 or 1 according to DIN 3230).
- Tested tightness: Helium test guarantees that no leakage can occur through the bellows.



Profit from the proven power of our 100% tight shut-off technology! For all standard applications

Even greater performance ...

- ... due to the bonnet design (now even more suitable for harsh industrial environments, i.e. water hammer, due to more robust design).
- ... due to the reinforced bellows welded to the stem rather than to the plug (vibration is no longer transferred directly from the plug to the bellows).

Fase of use ...

- ... due to ergonomic handheel with environmentally friendly, corrosion-resistant cataphoretic coating.
- ... due to the reduction in weight (optimised bonnet design).
- ... due to the recessed lubricating nipple and the separate, flat locking device.
- ... due to the easy-to-install limit switch no need to loosen the bonnet screws (patented).



"Cut effect" (line contact sealing) — due to conical plug and marginal seat (high tightness).

Bonnet design – even more resistant to water hammer.

Even greater versatility ...

 ... due to the dual function (can be used simultaneously as a check valve and stop valve with a tight shut-off feature due to the screw-down non-return plug) – now suitable for horizontal or vertical installation owing to the resetting spring.

Offered in a straight-through, angle pattern or Y-pattern design with butt weld, screwed socket or ASME/ANSI connections.

Design: DIN EN, ASME/ANSI

Materials: Cast iron, SG iron, steel, forged steel, stainless steel, ASME materials

Nominal diameter: DN 15 - 400

Nominal pressure: PN 16 – 40; ANSI 150 and 300

Connection types: Flanges, butt weld ends, socket weld ends, screwed sockets



Dual function – can be used simultaneously as a check and stop valve with a tight shut-off feature due to the screw-down non-return plug with resetting spring.

For use in medium-pressure systems up to 160 bar!

Even safer to use ...

- ... due to the balancing plug (optional from DN 65).
- ... due to the additional limit switch (optionally 1 or 2).

Reliably tight - even in harsh industrial environments ...

- ... due to conical plug with cut effect (line contact sealing).
- ... due to the serrated seal.
- ... due to the gland packing and gland seal stuffing box.
- ... due to the stellited seat and plug (ideal hardness gradient: Stellite 21 / Stellite 6).

Design: DIN EN

Materials: Cast steel, forged steel, heat resistant steel

Nominal diameter: DN 10 – 100 Nominal pressure: PN 63 – 160

Connection types: Flanges, butt weld ends



Reliably tight due to conical plug with cut effect (line contact sealing).



Durable – extra-long, modified, pressure resistant bellows design (positioned outside the medium).



Optimal force transfer owing to the fine-threaded stem.

FABA® Supra i

FABA® Supra C





Reliable sealing ...

• ... due to "cut effect" (line contact sealing of the conical plug on the

- ... due to metal plug / seat design (hardness gradient: hardened stainless steel plug, harder than the seat ring).
- ... due to increased seat pressure (longer service life).
- ... due to the fine-threaded stem (increased seat pressure).
- Tested tightness: Final test with air for all valves (leakage rate "A" according to DIN EN 12266 or 1 according to DIN 3230).
- Tested tightness: Helium test guarantees that no leakage can occur through the bellows.



Profit from the proven power of our 100% tight shut-off technology! For all industrial applications

Additional features. Even more reliable ...

- ... due to the reinforced bellows (10,000 double cycles) welded to the top part of the body.
- ... due to the increased resistance to water hammer (bellows protected by cover).
- ... due to the rugged plug / stem guide (permits higher differential pressures).

Reliably tight - even in harsh industrial environments ...

- ... due to the double-wall bellows seal.
- ... due to the welded seat.
- ... due to the secondary seals (back sealing on bellows cover and emergency stuffing box seal to atmosphere with gland follower).
- ... due to the option of welding the top part of the body to the bottom part (optionally).

Even greater flexibility ...

 ... due to the option of a one or two-piece (coupledivided) stem (for example, for retrofitting with an actuator)

Offered in a straight-through, angle pattern or Y-pattern design with butt weld, screwed socket or ASME/ANSI connections.

Design: DIN EN, ASME/ANSI

Materials: Cast steel, forged steel, stainless steel, ASME

Nominal diameter: DN 15 - 400

Nominal pressure: PN 16 – 40; ANSI 150 and 300 Connection types: Flanges, butt weld ends, socket weld

ends, screwed sockets



Reinforced bellows (10,000 double cycles) – welded to the top part of the body.



Bellows cover – for increased resistance to water hammer.



Rugged plug / stem guide – permits higher differential pressures.

For the chemical industry

Additional features compared to FABA® Supra i Even more reliable ...


- ... due to the reinforced and medium-flushed bellows that is welded to the top part of the body (10,000 double cycles). Suitable for process applications.
- ... due to the additional stem guide via the V-port plug (permits higher differential pressures).

Design: DIN EN, ASME/ANSI

Materials: Cast steel, forged steel, stainless steel, ASME materials

Nominal diameter: DN 15 - 400

Nominal pressure: PN 16 – 40; ANSI 150 and 300 Connection types: Flanges, butt weld ends, socket weld ends, screwed sockets



Bellows – flushed by the medium (also suitable for process applications).



Reinforced bellows (10,000 double cycles) – welded to the top part of the body.

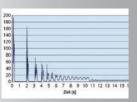


Additional stem guide via the V-port plug (permits higher differential pressures).

FABA®-TIGHT WITH CERTIFIED, MULTIPLY BELLOWS!







Test documentation at the Fraunhofer-Institute up to 200 bar, water hammer as a function of time.



Rigorous test conditions on the Fraunhofer-Institute's experimental facility.

 Durable and reliable due to bellows welded to the stem as standard rather than to the plug (all FABA® types).



Bellows cover – for increased resistance to water hammer.

ARI® PRODUCT DIVERSITY



STEVI® Pro

(BR 422/462, 470/471)

Control

Safety



STEVI® Vario (BR 448/449)



STEVI® Smart (BR 423/463, 425/426, 440/441, 450/451)



Control without auxiliary power PREDU® /PREDEX®/ PRESO® / TEMPTROL®



Process Valves
ZETRIX®
High Performance-Valves
ZEDOX®



Butterfly valves
ZESA®/GESA®/ZIVA®



Bellows sealed valves FABA® Plus, FABA® Supra I/C



Stop valves with gland seal STOBU®



Safety valves (DIN) SAFE



Safety valves SAFE TCP



Safety valves (API 526) REYCO®



Safety valves (ANSI) REYCO® RL-Series

Steam trapping



Steam traps CONA® (mechanical ball float / thermostatic bimetallic and membrane / thermodynamic), monitoring systems
CONA® Control



Manifolds
CODI® for collecting
and diverting purpose



Steam traps with multivalving technology CONA® "All-in-One" (incl. stop valve, inside strainer, back-flow protection, drain valve)



Mechanical pump systems CONLIFT®, CONA® P

Application technology



Pressure reducing station PREsys®



Heat exchanger ENCOsys®



Condensate return system CORsys®



Feedwater tank with deaerator dome

Profit from diversity made by ARI[®].

Please don't hesitate to ask for more information!

